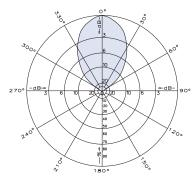
- The Scala CL-26 is a ruggedly built, horizontally polarized log-periodic antenna, designed for professional VHF-TV transmit and receive applications.
- Like all Scala antennas, the CL-26 is made of the finest materials using state of the art electrical and mechanical designs resulting in superior performance and long service life.
- The CL-26 may be used stand alone or in stacked arrays for higher gain, increased side-lobe suppression, or custom azimuth patterns.

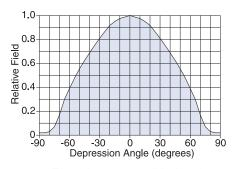
Specifications	
Frequency range	54—88 MHz (broadband)
Gain	8.2 dBd
Impedance	50 or 75 ohms
VSWR	<1.5:1
Polarization	Horizontal
Front-to-back ratio	>25 dB
Maximum input power	250 watts, type "N" 75 ohm connector 500 watts, type "N" 50 ohm connector
H-plane beamwidth	54 degrees (half-power)
E-plane beamwidth	76 degrees (half-power)
Connector	N female (50 or 75 ohms)
Weight	62.5 lb (28.4 kg)
Dimensions	180.7 x 109.4 x 9.9 inches
	(4590 x 2779 x 252 mm)
Wind load at 100 mph (161 kph)	
Front	251 lbf (1116 N)
Wind survival rating*	120 mph (193 kph)
Shipping dimensions	193 x 12 x 7 inches (4903 x 305 x 178 mm)
Shipping weight	150 lb (68.2 kg)
Mounting	For masts of 2.375 inch (60 mm) OD.

<sup>\*</sup> Mechanical design is based on environmental conditions as stipulated in TIA-222-G-2 (December 2009) and/or ETS 300 019-1-4 which include the static mechanical load imposed on an antenna by wind at maximum velocity. Contact KBU for further details.





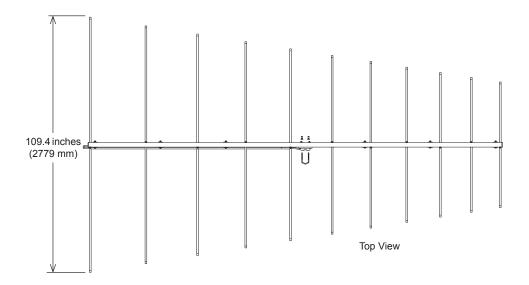
Azimuth pattern (E-plane)

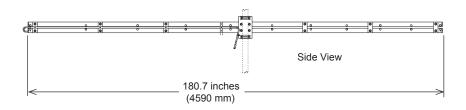


Elevation pattern (H-plane)

30071 subject to alteration

CL-26 Page 1 of 2





## Order information

Model	Description	
CL-26/HCM/50N	Antenna with 50Ω N connector	
CL-26/HCM/75N	Antenna with $75\Omega$ N connector	

CL-26 Page 2 of 2

30071 subject to alteration

All specifications are subject to change without notice. The latest specifications are available at www.kathrein-bca.com