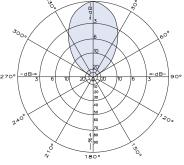


- The Scala CL-24 is a ruggedly built, horizontally polarized log-periodic antenna, designed for professional VHF-TV transmit and receive applications.
- Like all Scala antennas, the CL-24 is made of the finest materials using state of the art electrical and mechanical designs resulting in superior performance and long service life.
- The CL-24 may be used stand alone or in stacked arrays for higher gain, increased side-lobe suppression, or custom azimuth patterns.

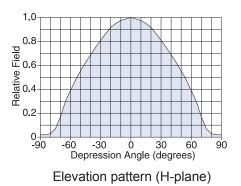
Specifications		
Frequency range	54—72 MHz (broadband)	
Gain	8.2 dBd	
Power gain	6.61	
Impedance	50 or 75 ohms	
VSWR	<1.5:1	
Polarization	Horizontal	
Front-to-back ratio	>25 dB	
Maximum input power	250 watts, 75Ω N female connector 500 watts, 50Ω N female connector 1000 watts, 50Ω 7-16 DIN female connector	
H-plane beamwidth	76 degrees (half-power)	
E-plane beamwidth	54 degrees (half-power)	
Connector	N female (50 or 75 ohms) or 7-16 DIN female	
Wind load at 100 mph (161 kph)		
Front	144 lbf (641 N)	
Wind survival rating*	120 mph (193 kph)	
Mounting	For masts of 2.375 inch (60 mm) OD.	
CL-24/HCM	Center-mount	
CL-24/HRM	Rear-mount	

\*Mechanical design is based on environmental conditions as stipulated in TIA-222-G-2 (December 2009) and/or ETS 300 019-1-4 which include the static mechanical load imposed on an antenna by wind at maximum velocity. Contact KBU for further details.

	CL-24/HCM	CL-24/HRM
Weight	40 lb (18.2 kg)	50 lb (22.7 kg)
Dimensions	112 x 77.9 x 9.9 inches (2845 x 1979 x 252 mm)	112 x 103.9 x 50.9 inches (2845 x 2640 x 1293 mm)
Shipping dimensions	98 x 10 x 6 inches (2490 x 254 x 153 mm)	115 x 5 x 6 inches (2921 x 127 x 153 mm)
Shipping weight	45 lb (20.4 kg)	85 lb (38.6 kg)



Azimuth pattern (E-plane)

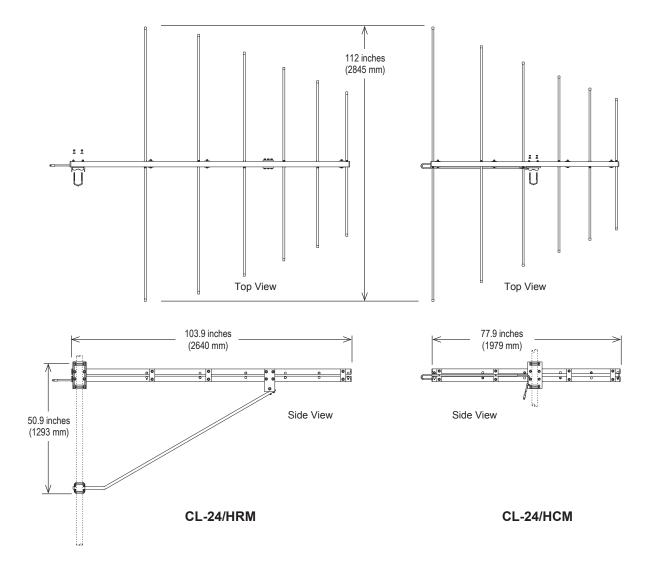


30070b subject to alteration

All specifications are subject to change without notice. The latest specifications are available at www.kathrein-bca.com

## CL-24 Page 1 of 2





Order information	
Model	Description
CL-24/HCM/50N	Antenna with 50Ω N connector Horizontal polarization center-mount
CL-24/HCM/75N	Antenna with 75Ω N connector Horizontal polarization center-mount
CL-24/HRM/50N	Antenna with 50Ω N connector Horizontal polarization rear-mount
CL-24/HRM/50D	Antenna with 50Ω 7-16 DIN connector Horizontal polarization rear-mount
CL-24/HRM/75N	Antenna with 75Ω N connector Horizontal polarization rear-mount

CL-24 Page 2 of 2

All specifications are subject to change without notice. The latest specifications are available at www.kathrein-bca.com