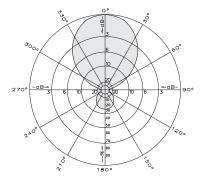


- The Scala CA2-FM is a ruggedly built, dipole reflector antenna, designed for professional FM transmit and receive applications.
- Like all Scala antennas, the CA2-FM is made of the finest materials using state of the art electrical and mechanical designs resulting in superior performance and long service life.
- The CA2-FM may be used stand alone or in stacked arrays for higher gain, increased side-lobe suppression, or custom azimuth patterns.

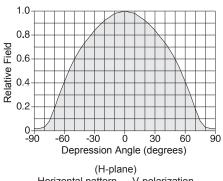
Shown horizontally polarized

Specifications		
Frequency range	Any specified FM channel 88 to 108 MHz	
Gain	4 dBd	
Power gain	2.51	
Impedance	50 ohms	
VSWR	<1.5:1	
Polarization	Horizontal or Vertical	
Front-to-back ratio	>11 dB	
Maximum input power	250 watts	
H-plane beamwidth	80 degrees (half-power)	
E-plane beamwidth	72 degrees (half-power)	
Connector	N female	
Weight	5.7 lb (2.6 kg)	
Dimensions	35.3 x 68.9 inches maximum (897 x 1750 mm)	
Wind load at 100 mph (161 kph)		
Front	67 lbf (298 N)	
Wind survival rating*	120 mph (193 kph)	
Shipping dimensions	70 x 6 x 5 inches maximum (1778 x 152 x 127mm)	
Shipping weight	10 lb (4.5 kg) maximum	
Mounting	For masts of 2.375 inch (60 mm) OD.	

*Mechanical design is based on environmental conditions as stipulated in TIA-222-G-2 (December 2009) and/or ETS 300 019-1-4 which include the static mechanical load imposed on an antenna by wind at maximum velocity. Contact KBU for further details.



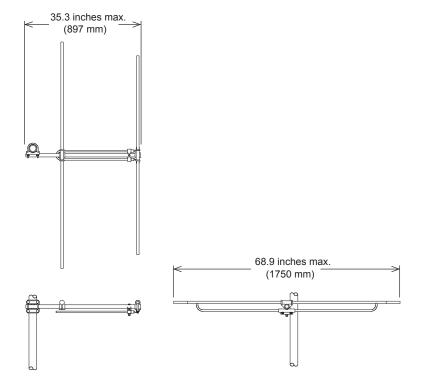
E-plane Horizontal pattern — H-polarization Vertical pattern — V-polarization



Horizontal pattern — V-polarization Vertical pattern — H-polarization

All specifications are subject to change without notice. The latest specifications are available at www.kathrein-bca.com CA2-FM Page 1 of 2





Shown horizontally polarized

30051 subject to alteration

CA2-FM Page 2 of 2

All specifications are subject to change without notice. The latest specifications are available at www.kathrein-bca.com